



Label printer *eos* series

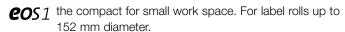
Made in Germany

Overview types label printer EOS

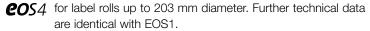


One concept - two sizes

The new EOS series combines all the functions of a solid label printer with the highest ease of operation.



1.1 Label printer	EOS1		
Print resolution dpi	203	300	
Print width up to mm	108	105.7	
Print speed up to mm/s	125	125	
Label roll Ø up to mm	152	152	
Power supply	100 - 240 VAC 50/60 Hz		



1.2 Label printer	EOS4		
Print resolution dpi	203	300	
Print width up to mm	Print width up to mm 108 105.7		
Print speed up to mm/s	125	125	
Label roll Ø up to mm 203 203		203	
Power supply	100 - 240 VAC 50/60 Hz		

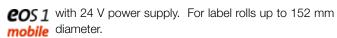




Mobile printing

In production, warehousing or agriculture, wherever labels are required and and there is no access to a power source. An input voltage of $24\,\mathrm{V}$ enables the printer to be power supplied with any powerful rechargeable battery.

cab offers a battery pack optimized for EOS as an option. The EOS battery pack 2 allows the printing of more than 500 labels per charge for a label size of 100×68 mm at colour coverage of 15%. With battery pack 4 the capacity is doubled.



1.3	Label printer	EOS1 mobile
	Print resolution dpi	300*
	Print width up to mm	105.7
	Print speed up to mm/s	125
	Label roll Ø up to mm	152
	Power supply	16.5 - 25 VDC



Standard delivery without EOS battery pack



eos4 for label rolls up to 203 mm diameter. All further technical mobile data are identical with EOS1 mobile.

1.4 Label printer	EOS4 mobile
Print resolution dpi	300*
Print width up to mm	105.7
Print speed up to mm/s	125
Label roll Ø up to mm	203
Power supply	16.5 - 25 VDC

*203 dpi on request

Common details



1 Touchscreen – LCD display

Clearly designed for highest ease of use.

USB interfaces

2 USB interfaces on the operation panel, 1 USB interface on the back for memory stick, service key, WLAN, bluetooth, keyboard and scanner.

Roll holder

The label roll is inserted and centered automatically when Margin Stop is pressed on and locked.

Ribbon retainer

The stop is adjustable to the foil width.

Gap or reflective sensor

The sensor position is adjustable by the red knob via a spindle. The set position is displayed with a LED.

6 Label guide

The guides are adjusted to the material width with a knob.

Printhead 203 or 300 dpi

The printhead can be easily removed by hand for cleaning or replacement.

Brive roller

It can be removed for cleaning or replacement without tools.
As small labels may cause friction between printhead and print roller it is recommended to use in this case narrow print rollers with a width of 25, respectively 50 mm ensuring a better print image and extending the life of the printhead.







Technical data

■ Standard □	l Option		1			.2	1.3	1.4
Label printer		EC	S1	EC	S4	EOS1 mobile	EOS4 mobile	
Print head								
Print method							/Thermal direct	
Print resolution		dpi	203	300	203	300	300	300
Print width up to		mm	108	105.7	108	105.7	105.7	105.7
Print speed		mm/s			30), 40, 50, 7	5, 100, 125	
Material ¹⁾							DET DE DD D14	
Labels – continuo	ous material		Paper,	cardboard			as PET, PE, PP, PV(
		on rolls						
Tla: al a a a / \	Mainlet a /m2	fanfolded			_		/00 040	_
Thickness mm / \ Width	Labels	mm				0.055-0.7		
WIGHT	Liner	mm mm			Sirigle iai	25-	, multi lane: 5-116	
	continuous material	mm				5-1		
	flat pressed tubes							
l abal baiabt	without back-feed	mm				5 - 5 5 - 10		
Label height Media roll	Outside diameter up to	mm	15	50	20		152	203
Media foli	Core diameter	mm	10	02	20	38-		203
		mm		Outo	ido or ingi		าช utting preferably ou	taida
Ribbon	Winding			Outs	side of irisid	ie, when c	utting preferably ou	tside
Ink						Outside o	or incido	
Roll diameter up t	to	mm				72		
Core diameter	10	mm				25.		
Ribbon length up	to	m	360					
Width	10	mm	50–114					
Dimensions pri	nter	111111				00	117	
Height x Depth x		mm	189 x 32	22 x 253	245 x 41	2 x 264	189 x 322 x 253	245 x 412 x 26
Weight		kg			5		4	5
Label sensor		9					·	<u> </u>
Gap sensor				For lead	ing edge o	r punchino	marks and end of	material
Reflective sensor	from the bottom				0 0	For print		
Distance from the	e center to the left	mm				0 - 5	58	
Electronics								
Processor High S	Speed 32 Bit clock rate MHz					400)	
RAM MB						64		
Memory IFFS MB	Flash					16		
Battery buffer for	real time clock, printout of tir	ne and date, data sto	orage on sl	hut-down				
Warning signal: a	coustic signal in case of err	or						
Interfaces								
USB 2.0 full spee	d device for PC connection							
DHCP, HTTP, FTP	Base T, LPD, RawIP-Printing , SMTP, SNMP, TIME, Zeroc					•		
Periphery connec								
2 x USB Host on operation panel, connection up to 100 mA for memory stick, service key, WLAN or bluetooth								
	the back, connection up to er, WLAN or bluetooth	500 mA for				•		
•	l e			-	- 1-	100 0=	5 -1 -1 -11 -1 -1	l- I
Operation pane				Touchscreen 160 x 255 pixel with back light 96				
Operation pane Display								
Operation pane Display Screen diagonals		mm				96) 	
Operation pane Display Screen diagonals Operating data		mm		0.040.	0.50/00:			
Operation pane Display Screen diagonals Operating data Power supply		mm	10		C, 50/60 H	Ηz	16,5–2	25 VDC
Operation pane Display Screen diagonals Operating data Power supply Power consumpti	on		10		y saving m	dz ode 1,8 W/	16,5–2 typical 45 W/max.	
Operation pane Display Screen diagonals Operating data Power supply Power consumpti	on	Operation:	10		y saving mo + 5 - 40°	Hz ode 1,8 W/ C / 10 - 85	16,5-2 typical 45 W/max. 36% not condensing	
Operation pane Display Screen diagonals Operating data Power supply Power consumption Temperature/hum	on		10		y saving mo + 5 - 40° + 0 - 60°	Hz ode 1,8 W/ C / 10 - 85 C / 20 - 80	16,5–2 typical 45 W/max.	

¹⁾ All materials are approximate values. Small labels, very thin, narrow, thick or stiff materials as well as labels with strong adhesives need to be tested first.

Settings			
	Digital or analog clock System settings Print parameters 25 language settings	Time Date Interfaces Security	
On the display			
	Data reception WLAN field strength Ethernet state Temperature printhead Cutter	Clock Date sheet Bluetooth Ribbon capacity	
Monitoring			
Stop printing if	End of ribbon End of labels Printhead open Final position of cutter no cutter pivoted	t reached	
Test routines			
System diagnosis	When switched on incl. printhead testing		
Short status, status print	Font list, device list, WLAN status, profile of label, monitor mode, PPP status		
Status reports	Printout informing about settings and print length counter, runtime counter. Status request via software commands. Status messages on the display such as network error – no link, barcode error, etc.		
Fonts			
Font types	5 Bitmap fonts incl. OCR-A, OCR-B and 3 Vector fonts Swiss 721, Swiss 721 Bold and Monospace 821 available internally, loadable TrueType fonts. Thai and Chinese (simplified Chinese)		
Character sets	Windows 1250 up to 1257, DOS 437, 737, 775, 850, 852, 857, 862, 864, 866, 869, EBC DIC 500, ISO 8859-1 to -10 and -13 up to -16, WinOEM 720, UTF-8, Macintosh Roman, DEC MCS, K0I8-R. All West and East European Latin, Cyrillic, Greek, Hebrew, Arabic, Thai and Simplified Chinese characters are supported.		
Bitmap fonts	Size of width and height Zoom 2–10 Orientation 0°, 90°, 180°,		
TrueType fonts	Size of width and height 0.9–128 mm, continuous zoom, orientation 360° in steps of 1°		

	I	■ Standard	□ Option
Graphics			
Graphic elements	Line, arrow, box, circle, ellifading	ipse, filled and	filled with
Graphic formats	PCX, IMG, BMP, TIF, MAG	C, GIF, PNG	
Barcodes			
Linear barcodes	Code 39, Code 93 Code 39 Full ASCII Code 128 A, B, C EAN 8, 13 EAN/UCC 128 EAN/UPC Appendix 2 EAN/UPC Appendix 5 FIM HIBC UPC A, E, E0		ad
2D codes	Aztec, Codablock F, Data Matrix, PDF 417, Micro PDF 417, UPS Maxicode, QR-Code, RSS 14 trun- cated, limited, stacked and stacked omnidirectional, EAN-Datamatrix, GS1 Data Bar		
	All codes variable in height, module width and ratio Orientation 0°, 90°, 180°, 270°. Optionally with check digit, printed characters and start/stop code, depending on code type.		ally with

Software			
Programming	J-Script direct programming Direct programming with ZPL abc Basic Compiler Database Connector SAP Replace method		
Monitoring/ administration	Printer monitoring with Intra- and Internet with web interface		
Label software	cablabel® S3 Lite cablabel® S3 Viewer cablabel® S3 Pro cablabel® S3 Print		
Windows driver 32/64 bit certified for	Windows Vista Server 2008 Windows 7 Server 2008 R2 Windows 8 Server 2012 Windows 8.1 Server 2012 R2 Windows 10 Server 2016	•	
Mac driver	OS X printer driver starting with Version 10.6		
Linux driver	CUPS-based starting with Version 1.2		
Stand alone mode			

Stand-alone operation

on character fonts

Variable

Printing without PC

Font formats

Font width

Stand-alone operation is the ability to print labels even if the printer is not connected to the host system.

The label layout is designed with the label software cablabel S3 or direct programming via PC.

Bold, italic, underlined, outline, negative, depending

Label formats, fonts, font-, text- and graphics data as well as data base contents are saved on the USB stick or read on the internal data memory IFFS.

Only variable data to be printed is sent to the printer via keyboard or scanner.



Accessories – overview

			1.1	1.2	1.3	1.4
	Extras		EOS1	EOS4	EOS1 mobile	EOS4 mobile
2.1	Print roller DR4-25					
2.1	Print roller DR4-50					
2.2	Standard keyboard German					
2.3	USB Memory stick					
2.4	WLAN USB stick					
2.5	Nano Bluetooth USB adapter					
2.6	Label selection – I/O box					
2.7	Patch cable CAT5e					
2.8	Cutter					
2.9	External unwinder				□*	□*
2.10	Brake for fanfold labels				□*	□*
2.11	Battery pack		_	_		
	Software					
11.4	Database Connector					
		Lite				
11.7	cablabel® S3	Pro				
		Print				
11.10	Programming manual					

■ Standard

☐ Option

* not with battery pack

Extras	Product
2.1	Print roller DR4-25 For small and thin materials
	up to a width of 25 mm.
	Print roller DR4-50
	For very thin materials from a width of 20 up to 50 mm.
2.2	Standard keyboard for data input in stand-alone operation Connection: USB, no. of keys: 115, German keyboard
2.3	USB Memory stick for data input
2.4	WLAN USB stick for data input / 54 Mbps
2.5	Nano Bluetooth USB adapter V2.1 for data input
2.6	Label selection – I/O box From a higher-level control, like a PLC, up to 16 different labels can be selected from the memory card. The I/O box via abc programming enables to realize easy PLC programming with four in- and outputs each.
2.7	Patch cable CAT5e 3 m, grey

Accessories



Cutter

The cutter is used to cut all printable materials.

Cutter	
Cutting height from mm	10
Cuts/min. up to	200
Winding	preferably outside
Monitoring	cutter pivoted, final position not reached



External unwinder

When feeding, the material rolls are automatically centre-aligned. The external unwinder can not be installed with EOS mobile.

External unwinder	
Roll diameter up to	390 mm
Core diameter starting with	38 mm
Winding	outside or inside
Roll weight max.	4 kg



Brake for fanfold labels

The brake is used to tightly guide and precisely print fanfold material

The brake for fanfold labels can not be installed with EOS mobile.



Battery Pack with integrated charger

The battery pack is installed underneath the EOS mobile. Data input is made in the stand-alone operation. Data transfer is made via WLAN or Bluetooth.

For EOS mobile	Battery Pack 2	Battery Pack 4	
Nominal voltage	18 V		
Capacity / power	2,1 Ah / 36 Wh	4,2 Ah / 72 Wh	
Print capacity	for labels 110 x 68 mm / 15% colour coverage		
continuously	up to 5.000 labels	up to 10.000 labels	
1 label per minute	up to 500 labels/8 h	up to 1.000 labels/16 h	
Charging time max.	2 h	4 h	
Charging voltage	100 -240 VAC 50/60 Hz		

Label software cablabel® S3



In cablabel® S3 cab concentrates label design, print control and monitoring of all cab marking systems and synchronizes the development of devices and software.

Highlights

cablabel® S3 opens full potential of cab devices like no other available software does: the software provides JScript instruction set to the full extend. The Pro product imports already existing JScript files, so you can switch over to the new software without wasting time. With the new layer technology the user designs a label with the data for all established devices and resolutions. The intelligent print control evaluates onto which device and with which resolution the label has to be printed and sends adequate data. This reduces possible sources of error.

Simultaneously cablabel® S3 maximizes the integration database connections via Database Connector. After designing, the software provides all files that are stored within the printer for data base connections. And, if you want your marking system to print independently from a host system in the stand alone mode, cablabel® S3 supports this in the same way. Additionally, the software creates interfaces that are easy to handle for the connection to SAP or other devices like SPC, scales or bar code tester.

Products

Companies structure label printing differently. For example, creation and production are executed by different employees. To adopt the software package to your company cab offers different products.

cablabel® S3 Lite is delivered free of costs with every cab printer and allows you to create and print labels.

With cost-saving cablabel® S3 Pro you create label designs for professional technical solutions.

cablabel® S3 Viewer shows the preview of a label in the Windows Explorer and is delivered free of costs with every cablabel® S3. The Viewer may support you for example in approval processes or supplier requirements.

cablabel® S3 Print is provided for users in production or warehousing. The user interface is simplified and makes only those functions available which are required for label printing. Other products like cablabel® S3 Pro Laser, Print Laser und

Print Server are in preparation.

Integration



No printer is isolated – in a productive environment it is connected to other equipment or networks for control and monitoring. cab offers various possibilities to integrate the printer into your environment.

Control

Every cab printer can be directly coded with the simple programming language *JScript* and an extensive instruction set. Alternatively, direct programming with ZPL is possible. The label software cablabel® S3 supports optimally JScript, but a JScript program may also be created with any text editor.

As an integrated element of the firmware, the *abc Basic compiler* enables the printer to process data via BASIC programming before it is sent for print editing. That way, you replace external printer languages or integrate data from other systems, e.g. scale or a PLC.

11.4 In the stand-alone mode with additional network connection, the *Database Connector* enables printers to access data directly from a central ODBC-, OLEDB compatible database and to print it as a label.

In cooperation with SAP* cab developed the so-called *replace method* to control cab printers quickly and easily from SAPScript using SAP R/3. Using the replace method the host computer only sends the JScript variable, respectively changed data to the printer. As a Silver Level partner in SAP's Printer Vendor Program, cab has access to the SAP development area for optimum printer support in SAP environments.

11.10 The *Programmer's guide* explains and describes commands for different printer models via direct programming with JScript and abc and additionally the connection of the printer to databases via Database Connector.

For the printer control via PC accredited drivers are available for established Windows operating systems and additionally CUPS-based drivers for Mac OS X and Linux. The drivers ensure optimal stability on your operating system.

Monitoring

Using standard programs such as the web browser or FTP clients, the integrated HTTP and FTP server enables print monitoring, configuration, firmware updates and memory card administration. Status, warning and error messages are sent to administrators or users as e-mails or SNMP datagrams via SNMP and SMTP clients. A time server is used to synchronize time and date.

* SAP and all SAP logos are trademarks or registered trademarks of SAP SE in Germany and in several other countries.

Delivery program

		Part no.	Hardware	dpi	
1.1		5965101 5965102	EOS1 with tear-off edge Label printer EOS1/200 Label printer EOS1/300		
1.2		5965103 5965104	EOS4 with tear-off edge Label printer EOS4/200 Label printer EOS4/300		
1.3		5965102.600	EOS1 mobile with tear-off edge Label printer EOS1 mobile/300		
1.4		5965104.600	EOS4 mobile wi Label printer EOS	•	
		Scope of delive	ery		
		Label printer, Power cable type E+F, length 1.8 m, Connecting cable USB, length 1.8 m, Operating manual de/en			
	DVD: Operating manual 22 languages, Configuration manual de/en/fr, Service manual / Spare parts de/en, Programming manual en, Windows printer driver 32/64 bit in 19 languages for				
		Windows Vis Windows 7 Windows 8 Windows 8.1 Windows 10	Server 2002 Server 2012	8 R2 2 2 R2	
	Label software cablabel® S3 Lite and Viewer				

All information on scopes of delivery, design and technical specifications correspond to the date of the printing. Subject to change. The data provided in the catalog do not represent any warranty or guarantee.

For current data see website www.cab.de/en/eos

		Part no.	Spare parts	
		5966096.001 5965580.001	Printhead 203 Printhead 300	
	•	5965488.001	Print roller DR4	
		Part no.	Accessories	
2.1		5966218.001	Print roller DR4-25	
		5966219.001	Print roller DR4-50	
2.2		5901626	Standard keyboard USB German	
2.3	-	5906179	USB Memory stick	
2.4		5906225	WLAN USB stick 54 Mbps	
2.5	-	5906226	Nano Bluetooth USB Adapter V2.1	
2.6		5948205	Label selection – I/O box	
2.7	0	5918008	Patch cable CAT 5e, 3 m, grey	
2.8		5965520 5966730	Cutter EOS1 Cutter EOS4	
2.9	-	5965586	External unwinder EOS	
2.10		5953753	Brake for fanfold labels EOS	
2.11		5542640 5542660 5542605 5542615	Battery pack 2 EOS1 Battery pack 2 EOS4 Battery pack 4 EOS1 Battery pack 4 EOS4	
		Part no.	Software	
		5588000	Label software cablabel® S3 Lite	
11.9		5588001 5588100 5588101 5588150 5588151 5588152	cablabel® S3 Pro 1 WS cablabel® S3 Pro 5 WS cablabel® S3 Pro 10 WS cablabel® S3 Pro 1 add. licence cablabel® S3 Pro 4 add. licences cablabel® S3 Pro 9 add. licences	
		5588002 5588105 5588106 5588155 5588156 5588157	cablabel® S3 Print 1 WS cablabel® S3 Print 5 WS cablabel® S3 Print 10 WS cablabel® S3 Print 1 add. licence cablabel® S3 Print 4 add. licences cablabel® S3 Print 9 add. licences cablabel® S3 Print Server	
11.10		9008486	Programming manual English, as printed copy	

Product overview

Label printers MACH1, MACH2

in the lower price segment



Label printers SQUIX 2

Industrial device for print widths up to 57 mm



Label printers SQUIX 4



Industrial device for print widths

up to 108 mm

Label printers MACH 4S

where little space is available



Label printers XC

for two-color printing

Labels



Print modules PX

Label printers XD4T

for double-sided printing

to be integrated in labeling machines



Label dispensers HS, VS

for horizontal or vertical dispense



Labeling heads IXOR

to be integrated in labeling machines

made from more than 400 materials



Label printers EOS1

Desktop device for label rolls up to diameter 152 mm



Label printers SQUIX 6.3

Industrial device for print widths up to 168 mm



Print and apply systems Hermes+

for automation



Ribbons

in wax, resin and resin/wax qualities



Marking lasers FL+

with output powers 10 to 50 Watt



Label printers EOS4

Desktop device for label rolls up to diameter 203 mm



Label printers A8+

Industrial device for print widths up to 216 mm



Print and apply systems Hermes C

for two-color printing and applying



Label software cablabel S3

Design, print, control



Laser marking systems

for industrial solutions



Headquarters and fabrication in Germany

to International subsidiaries

There are further 820 distribution partners in more than 80 countries.



Europe

Germany

cab Produkttechnik GmbH & Co KG Wilhelm-Schickard-Str. 14 76131 Karlsruhe phone +49 721 6626 0 fax +49 721 6626 129 info@cab.de www.cab.de

France

cab Technologies S.à.r.l. 2a Rue de la Moder Z.A. Nord du Val de Moder 67350 Niedermodern phone +33 388 722501 fax +33 388 722502 info.fr@cab.de www.cab.de/fr

America

USA

cab Technology, Inc. 87 Progress Avenue Unit 1 Tyngsboro, MA 01879 phone +1 978 649 0293 fax +1 978 649 0294 info.us@cab.de www.cab.de/us

Latin America

Alejandro Balmaceda Hacienda Jurica Pte 1615 Colonial de Valle 32553 Juárez, Mexico phone +52 656 682 4301 a.balmaceda@cab.de www.cab.de/es

Asia

Taiwan

cab Technology Co., Ltd. **专文比科技股份有限公司** 16F-1, No. 700, Jhong Jheng Rd Junghe, Taipei 23552 phone +886 (02) 8227 3966 fax +886 (02) 8227 3566 info.asia@cab.de www.cab.de/tw

China

cab (Shanghai) Trading Co., Ltd. **包持(上海) 贸易有限公司** A507, No. 268, Tong Xie Rd Shanghai 200335 phone +86 (021) 6236 3161 fax +86 (021) 6236 3162 info.cn@cab.de www.cab.de/cn

Africa

South Africa

cab Technology (Pty) Ltd. 14 Republic Street Bordeaux 2125 Randburg phone +27 11 886 3580 fax +27 11 789 3913 info.za@cab.de www.cab.de/za